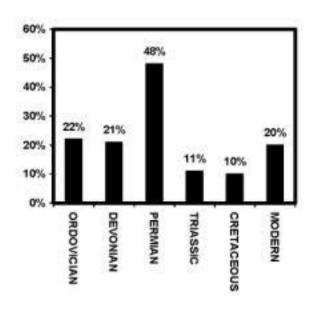
A CARNIVAL OF DEATH A LOOK AT HOW TODAY'S WORLD "ORDER" IS DESTROYING LIFE ON OUR PLANET



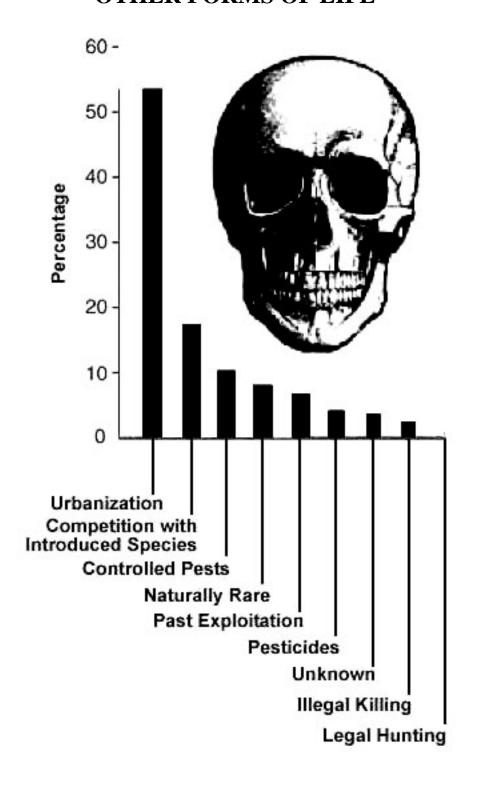
THE GREATEST MASS MURDER IN 250 MILLION YEARS

THE SIX GREAT ERAS OF EXTINCTIONS

THE MODERN AGE HAS PRODUCED THE GREATEST DESTRUCTION OF OTHER FORMS OF LIFE THAT THE WORLD HAS SEEN IN 250 MILLION YEARS



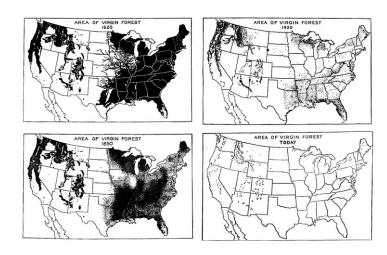
HOW ARE HUMANS EXTERMINATING OTHER FORMS OF LIFE



DESTROYING THE LUNGS OF THE PLANET, BURNING THE RAIN FORESTS FOR FINANCIAL PROFIT



THE DESTRUCTION OF AMERICA'S ORIGINAL FORESTS



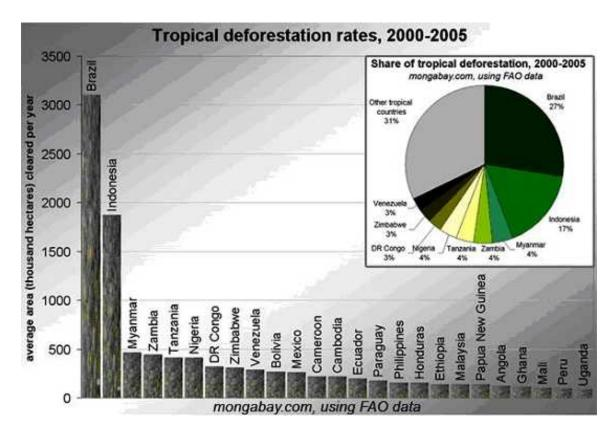
THE WORLD'S ORIGINAL FORESTS




WHAT'S LEFT TODAY. LIGHT GREEN IS NEW GROWTH



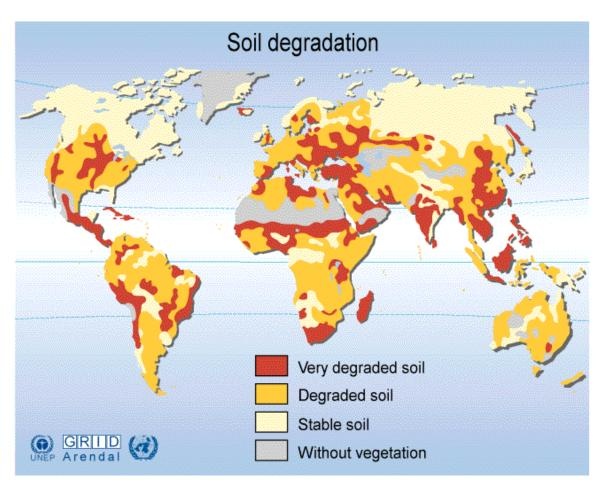
WHO IS DESTROYING THE RAIN FORESTS



THEY TELL US IT'S SAFE. SHOULD WE BELIEVE THEM?

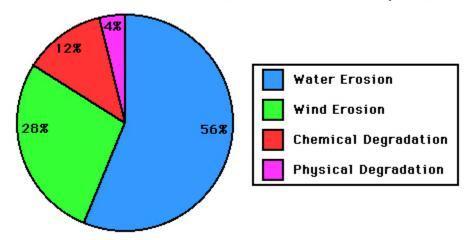


DAMAGING THE WORLD'S PRECIOUS SOIL

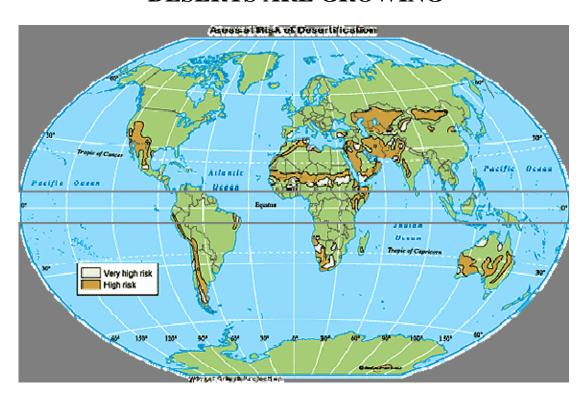


HOW HUMANS ARE DAMAGING THE WORLD'S SOIL

World-Wide Soil Degradation Mechanisms for all Land-Use Types



DESERTS ARE GROWING

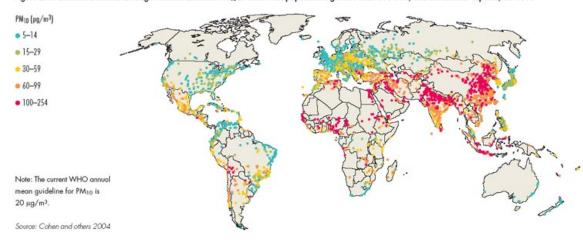


DESECRATING A HOLY RIVER: POISON AND SEWAGE IN THE GANGES, INDIA'S LARGEST RIVER

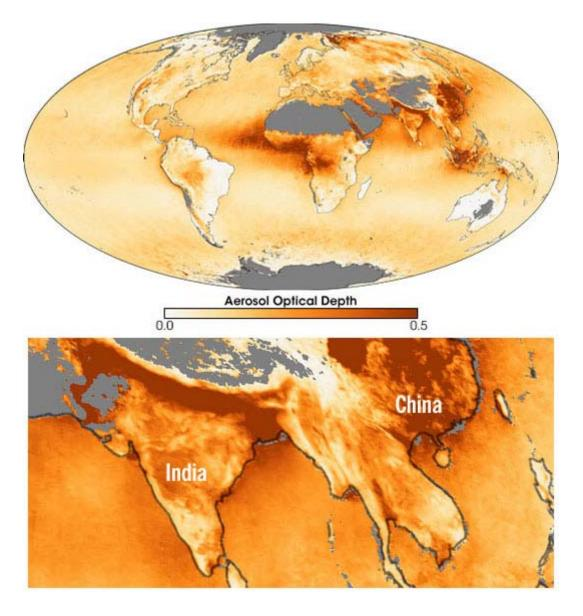


POISON IN THE AIR

Figure 2.10 Estimated annual average concentrations of PM₁₀ in cities with populations greater than 100 000, and in national capitals, for 1999




AIR POLLUTION AROUND THE WORLD



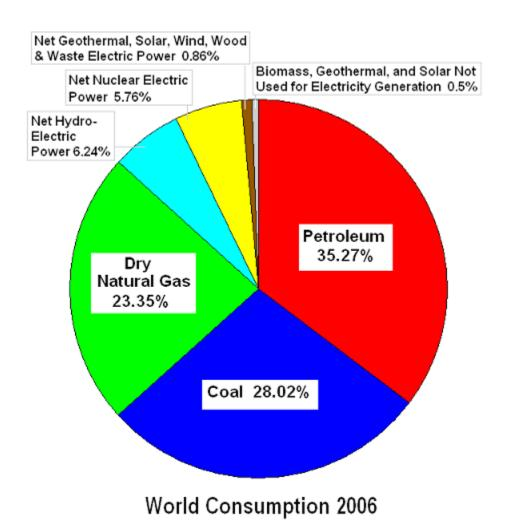
POISONING THE AIR OF THE PLANET



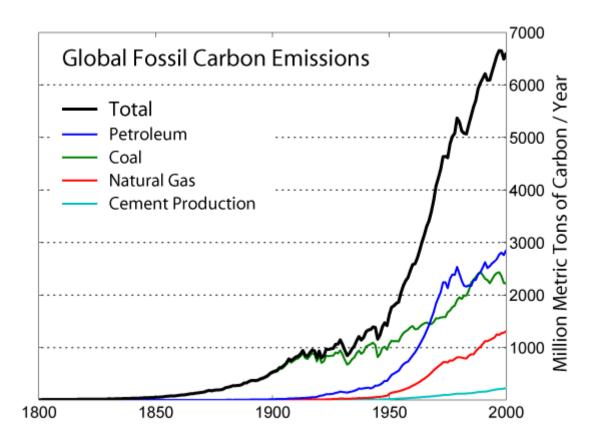
AIR POLLUTION OVER INDIA



SAFE, RENEWABLE ENERGY. LESS THAN 1% OF THE TOTAL.

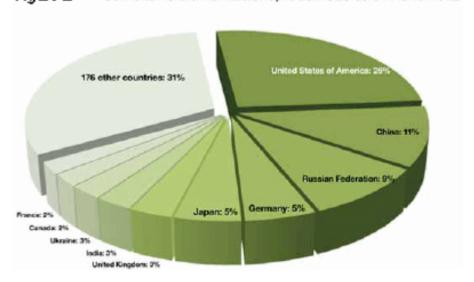


GLOBAL CARBON EMISSIONS FROM THE ENERGY SECTOR.



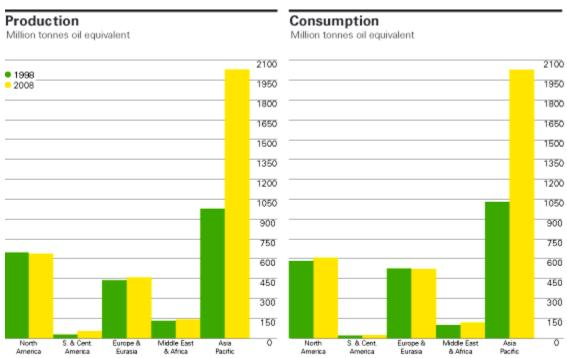
WHO HAS PUT THE CARBON IN THE ATMOSPHERE?

Figure 2 Cumulative CO2 emissions, 1960-2005 % of World Total



CHINA'S GROWTH IS BASED

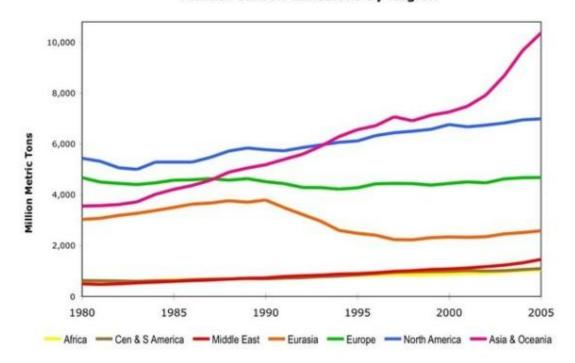
ON COAL



World coal consumption grew by 3.1% in 2008, the first below-average increase since 2002. Coal nonetheless remained the fastest-growing primary energy source for the sixth consecutive year. China accounted for more han 85% of global growth even though Chinese consumption growth was below average.

ASIA'S GROWTH HAS BEEN BASED ON CARBON EMISSIONS.

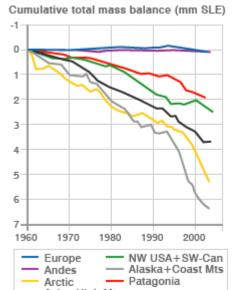
Annual Carbon Emissions by Region



THE WORLD'S GLACIERS ARE

MELTING

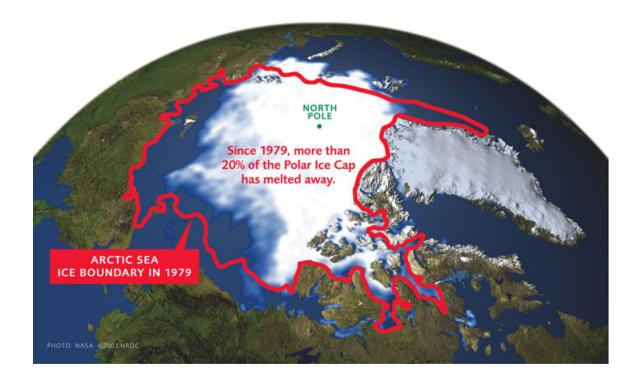
EARTH'S MELTING GLACIERS



SOURCE: IPCC

- Asian High Mts

ARCTIC ICE IS RECEDING



THE RETREAT OF THE GLACIERS: THIS PICTURE TELLS THE STORY





GREENLAND'S GLACIERS ARE MELTING AT A RAPID RATE

Figure 2.20 Seasonal melting of the Greenland Ice Sheet





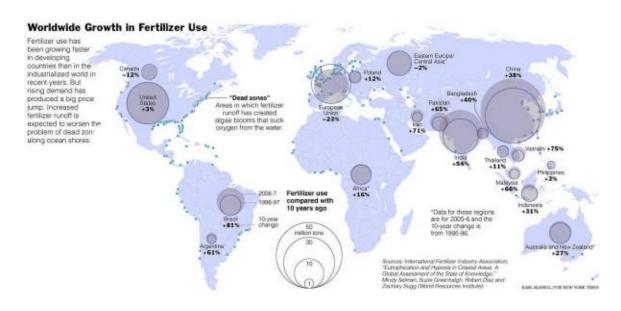
Note: The areas in orange/red are the areas where there is seasonal melting at the surface of the ice sheet.

Source: Steffen and Huff 2005

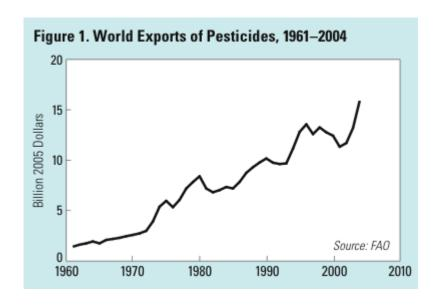
ON THE GROUND IN GREENLAND



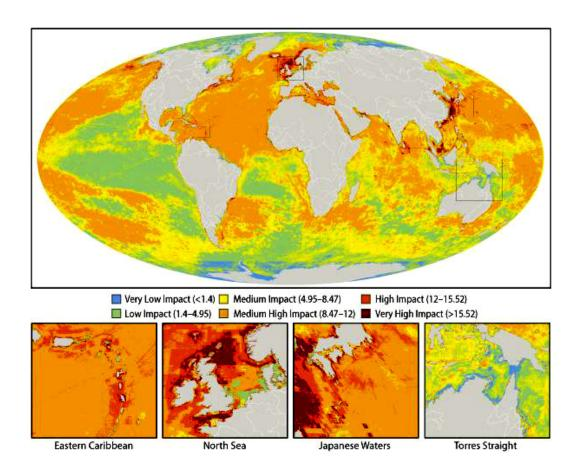
SOARING FERTILIZER USE. POISONING THE WORLD'S WATER.



SOARING TRADE IN POISON. PESTICIDE EXPORTS HIT RECORD.

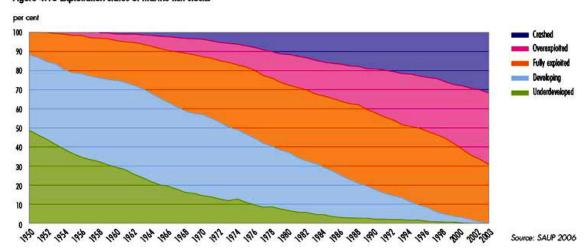


HUMAN DAMAGE TO THE OCEANS



DESTROYING THE WORLD'S FISHERIES

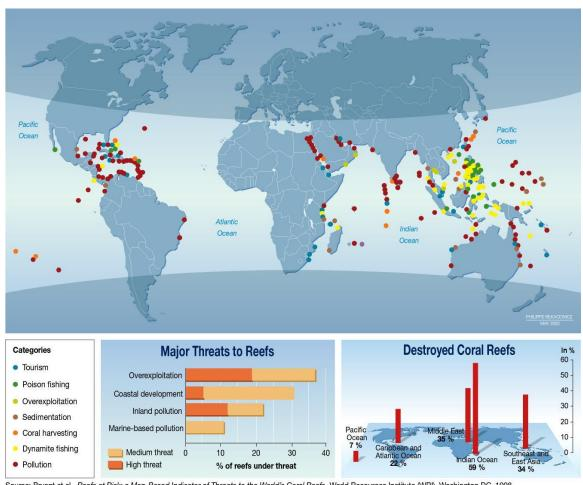
Figure 4.13 Exploitation status of marine fish stocks



90% OF THE WORLD'S LARGE FISH HAVE BEEN EXTERMINATED



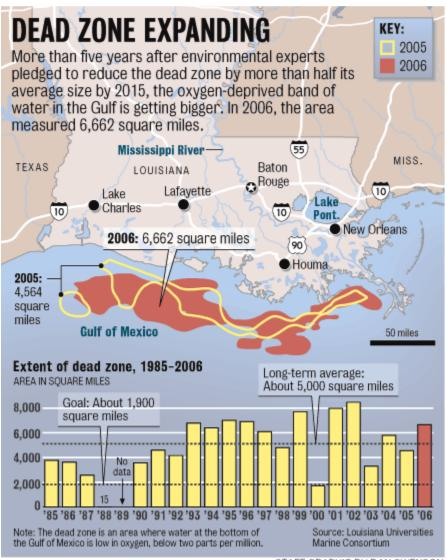
DESTROYING THE RAIN FORESTS OF THE OCEANS, THE WORLD'S **CORAL REEFS**



Source: Bryant et al., Reefs at Risk; a Map-Based Indicator of Threats to the World's Coral Reefs, World Resources Institute (WRI), Washington DC, 1998.

POISONING THE WORLD'S OCEANS:

THE GROWTH OF DEAD ZONES



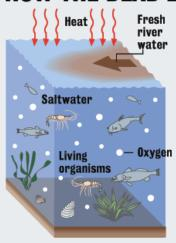
STAFF GRAPHIC BY DAN SWENSON

DESTROYING LIFE AT SEA.

A CONSEQUENCE OF THE

"GREEN REVOLUTION".

HOW THE DEAD ZONE FORMS

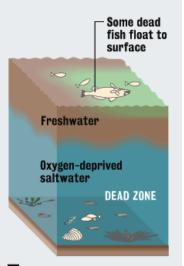


During the spring, sun-heated freshwater runoff from the Mississippi River creates a barrier layer in the Gulf, cutting off the saltier water below from contact with oxygen in the air.

Source: Staff research



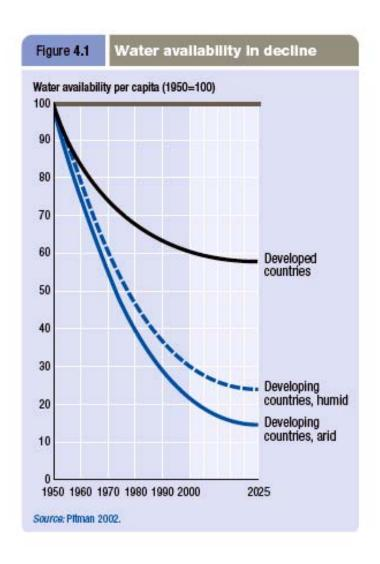
2 Nitrogen and phosphorus from fertilizer and sewage in the freshwater layer ignite huge algae blooms. When the algae die, they sink into the saltier water below and decompose, using up oxygen in the deeper water.



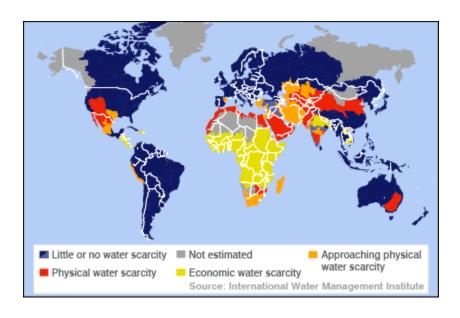
3 Starved of oxygen and cut off from resupply, the deeper water becomes a dead zone. Fish avoid the area or die in massive numbers. Tiny organisms that form the vital base of the Gulf food chain also die. Winter brings respite, but spring runoffs start the cycle anew.

STAFF GRAPHIC BY DAN SWENSON

WATER LEVELS ARE DECLINING




WATER SHORTAGES ARE GROWING



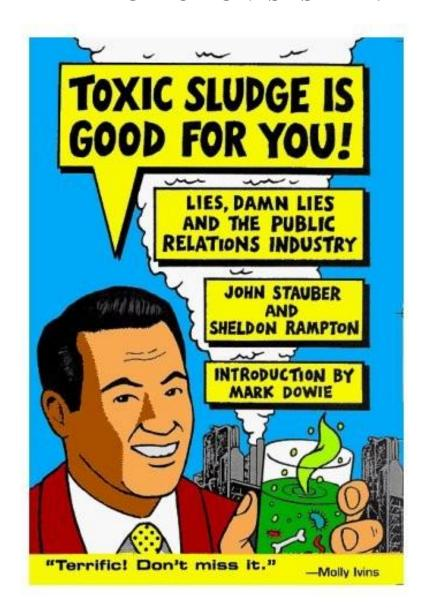
90% of the Third World's sewage is not treated.



It doesn't smell good or look pretty but our leaders tell us it's part of progress.



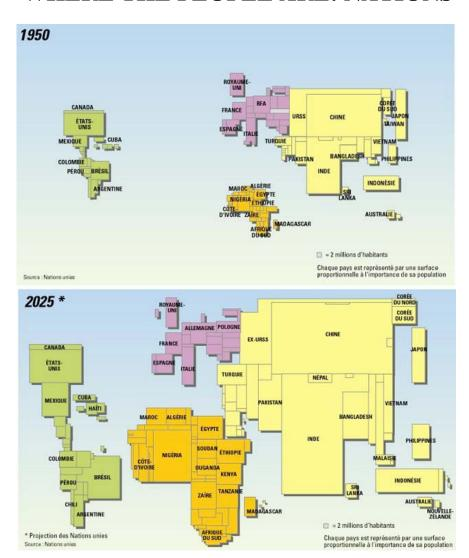
OUR LEADERS ASSURE US THAT THE POLLUTION IS "SAFE".



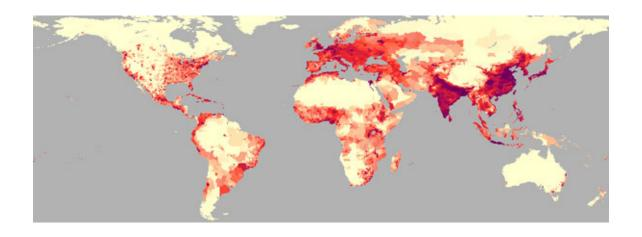
BUT IS IT REALLY SAFE?



WHERE THE PEOPLE ARE: NATIONS




WHERE THE PEOPLE ARE



Toxic chemicals are now even in the blood of children.



POLLUTION HAS CREATED A HOLE IN PLANET'S ATMOSPHERE



OUR POLITICAL LEADERS PROMISE HOPE BUT THEIR EFFORTS ARE WEIGHED IN THE BALANCE AND FOUND WANTING.



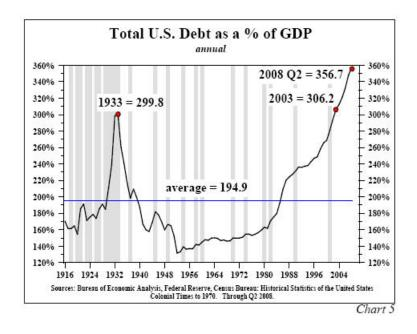
OUR LEADERS ASSURED US THE ECONOMY WAS ROCK SOLID AND IN GREAT SHAPE.



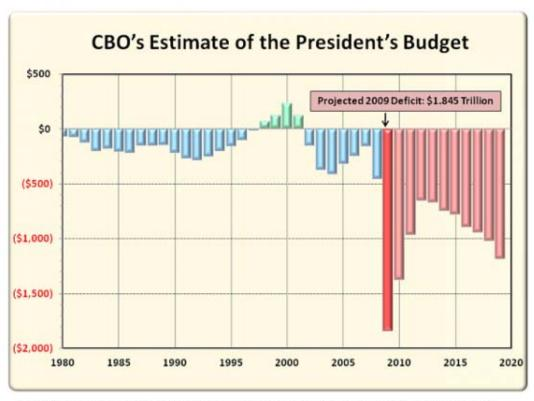
THEN THINGS COLLAPSED IN 2008.



HUGE DEBTS HAVE BEEN USED TO CREATE AN ILLUSION OF PROSPERITY: DEBT AS A SHARE OF U.S. GNP IS AT ITS HIGHEST LEVEL IN HISTORY

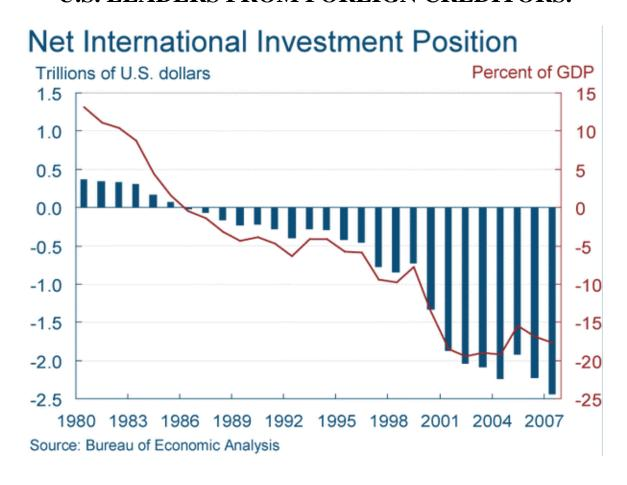


HUGE DEBTS ARE BEING USED TO COVER UP PROBLEMS.



Source: A Preliminary Analysis of the President's Budget and an Update of CBO's Budget and Economic Outlook March 2009

AMERICA IS NOW ALMOST BANKRUPT. TRILLIONS HAVE BEEN BORROWED BY U.S. LEADERS FROM FOREIGN CREDITORS.



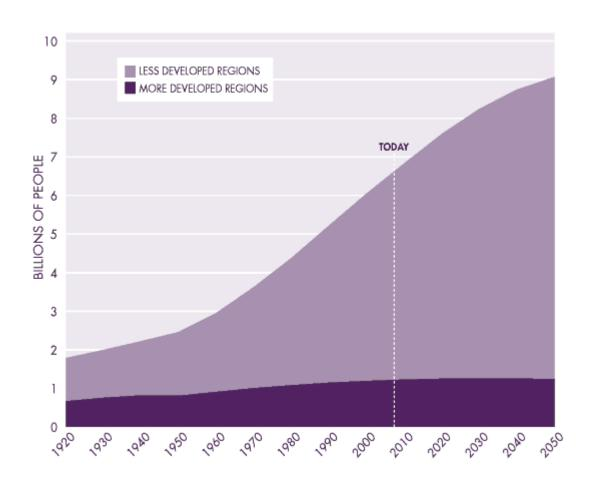
OUR LEADERS PROMISE OPPORTUNITY FOR ALL



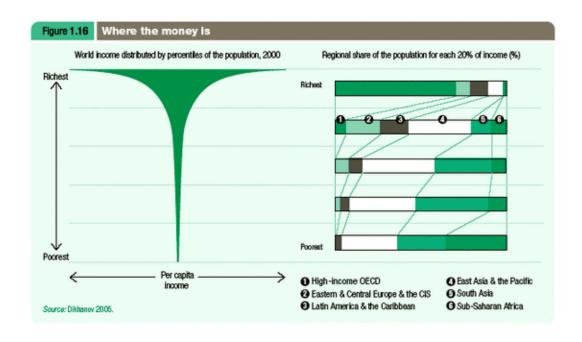
BUT SLUMS ARE GROWING AROUND THE WORLD, NOT DECLINING.




THE RANKS OF THE POOR ARE PROJECTED TO SOAR IN COMING YEARS



OUR LEADERS CLAIM THEIR RULE BENEFITS ALL BUT 20% OF THE PEOPLE HAVE ALMOST ALL THE WORLD'S MONEY.



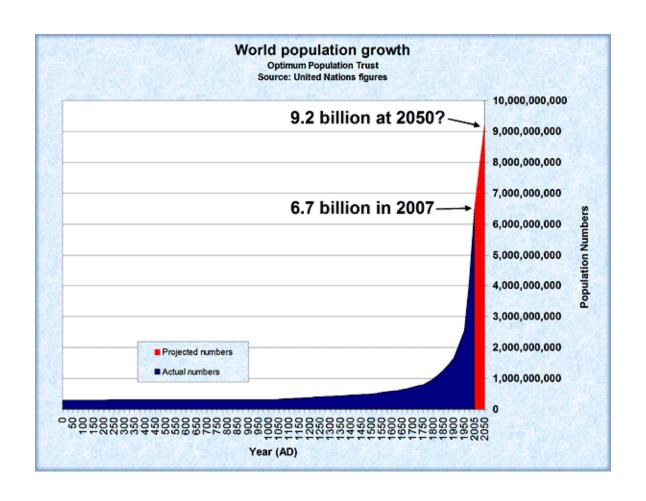
WILL MORE CARS REALLY LEAD TO MORE HAPPINESS?



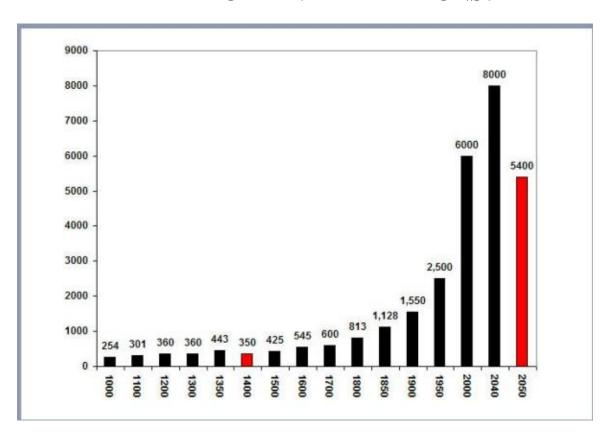
ARE WE REALLY DRIVING TOWARDS A GLORIOUS FUTURE THAT LIES SOMEWHERE BEHIND THE CLOUDS OF FILTH AND POISON FLOATING IN AIR?



TODAY'S POPULATION LEVELS ARE TOTALLY DISCONNECTED FROM ENVIRONMENTAL REALITES



THE FUTURE BEFORE US: A HUMAN DEATH TOLL IN THE BILLIONS?



THIS COULD BE THE REAL FUTURE OUR LEADERS ARE CREATING.

